# Preparation and characterisation of $\gamma$ -Fe<sub>2</sub>O<sub>3</sub> as tape recording material

K SESHAN, M R ANANTHARAMAN, VENKATESH RAO, A L SHASHIMOHAN, H V KEER and D K CHAKRABARTY Chemistry Department, Indian Institute of Technology, Bombay 400 076, India

MS received 5 November 1980

Abstract. Optimum conditions for the preparation of tape recording quality  $\gamma$ -Fe<sub>2</sub>O<sub>3</sub> by the thermal decomposition of ferrous oxalate dihydrate have been established. Formation of the intermediate Fe<sub>3</sub>O<sub>4</sub> which is most important in forming  $\gamma$ -Fe<sub>2</sub>O<sub>3</sub> takes place only in the presence of water vapour. Various stages of decomposition have been characterised by DTA, TG, DTG, and x-ray powder diffraction. The method for the preparation of acicular  $\gamma$ -Fe<sub>2</sub>O<sub>3</sub> that matches very well with the commercial tape recording material has been developed.

Keywords.  $\gamma$ -Fe<sub>2</sub>O<sub>3</sub>; tape recording material; preparation.

#### 1. Introduction

Over the last five decades,  $\gamma$ -Fe<sub>2</sub>O<sub>3</sub> has been the most widely used material for magnetic tapes. It has an ideal combination of such parameters as saturation magnetisation ( $\sigma_s$ ), coercive force ( $H_c$ ) and remanence ( $\sigma_r$ ) that makes it an excellent recording material (Smit 1971). Generally, it is used in the form of single domain particles of acicular shape for a good signal-to-noise ratio on recording. Commercially it is obtained from goethite ( $\alpha$ -FeOOH) as follows:

$$\alpha - \text{FeOOH} \xrightarrow{\text{dehydration}} \alpha - \text{Fe}_2\text{O}_3 \xrightarrow{\text{reduction}} \text{Fe}_3\text{O}_4 \xrightarrow{\text{oxidation}} \gamma - \text{Fe}_2\text{O}_3 (1)$$

The formation of  $Fe_3O_4$  is the most important step and the conditions are stringent. An alternative method for the preparation of  $\gamma$ -Fe<sub>2</sub>O<sub>3</sub> from FeC<sub>2</sub>O<sub>4</sub>·2H<sub>2</sub>O is reported here. Although Tsyrnorechki and Peshev (1961) have reported the formation of  $\gamma$ -Fe<sub>2</sub>O<sub>3</sub> by heating ferrous oxalate dihydrate in low oxygen partial pressures, no information is available of the reaction conditions (also Peshev and Tsyrnorechki 1961). The mechanism of formation of  $\gamma$ -Fe<sub>2</sub>O<sub>3</sub> has been investigated and a method has been developed for obtaining acicular  $\gamma$ -Fe<sub>2</sub>O<sub>3</sub> with desired properties for magnetic tapes.

## 202 K Seshan et al

## 2. Experimental methods

FeC<sub>2</sub>O<sub>4</sub>·2H<sub>2</sub>O was prepared as a fine yellow crystalline powder by the method of Bevan and Brown (1966). DTA, TG and DTG curves were recorded in air and also in nitrogen on a Mettler thermal analyser using 10 mg of the sample at a heating rate 8°C/min and gas flow rate 150 ml/min. For isothermal decomposition studies in air, a known mass of the oxalate was maintained at selected temperatures for 6 hr in an air oven, while similar studies in nitrogen were conducted by passing a slow stream of UHP nitrogen over the sample placed in a tubular furnace. The products were identified by x-ray powder diffraction using CoK $\alpha$  radiation on a diffractometer PW 1501. Infrared spectra were recorded on Perkin Elmer 237 in nujol and the magnetic properties were measured on a hysteresis loop tracer described by Likhite *et al* (1965). Nitrogen gas used was of UHP quality supplied by Indian Oxygen Ltd.

## 3. Results and discussion

## 3.1 Thermal analyses of ferrous oxalate dihydrate

The DTA, TG and DTG curves for  $FeC_2O_4 \cdot 2H_2O$  are shown in figures 1 and 2. The TG curve shows a continuous mass loss in the temperature range 445-545 K (total mass loss 55% corresponding to the formation of  $Fe_2O_3$ ). The DTA curve in air shows an endotherm at 463 K due to dehydration and two exotherms at 518 and 633 K. The first exotherm corresponds to oxidative decomposition to give  $Fe_2O_3$  and the second exotherm was assigned to a structural change as the TG did not show any mass change in this region. DTA in nitrogen showed two endotherms (475 and 720 K) with a total mass loss of 60% corresponding to the formation of FeO. Broadbent *et al* (1967) also observed two endotherms but identified the product as a mixture of Fe, FeO and Fe<sub>3</sub>O<sub>4</sub>.

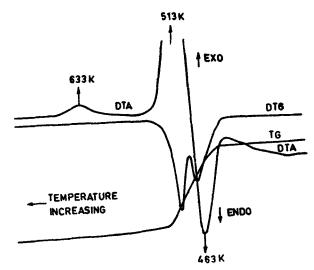


Figure 1. DTA, TG and DTG curves for  $FeC_2O_4 \cdot 2H_2O$  in air.

The results of isothermal decomposition studies in air at various temperatures are summarised in table 1. The decomposition is nearly complete at 475 K (mass loss ~54%) which was confirmed from IR spectra of the samples which did not show absorption due to water and carbonyl groups in samples heated above 475 K. The decomposition, however, starts at a much lower temperature, even at 445 K mass loss (37.4%) is much higher than expected for dehydration alone (20%). X-ray data indicate that the DTA peak at 633 K is due to the transformation of a non-crystalline form of  $\alpha$ -Fe<sub>2</sub>O<sub>3</sub> to a crystalline state. In none of these experiments we could notice the formation of  $\gamma$ -Fe<sub>2</sub>O<sub>3</sub>.

#### 3.2 Preparation and characterisation of $\gamma$ -Fe<sub>2</sub>O<sub>3</sub>

It was reported by David and Welch (1956) that the presence of water vapour is essential in obtaining  $\gamma$ -Fe<sub>2</sub>O<sub>3</sub> from magnetite. In our experiment, about 50 g of moist FeC<sub>2</sub>O<sub>4</sub>·2H<sub>2</sub>O was heated in a large porcelain dish at 575 K for 20 minutes. The dish was taken out and the content was stirred well to obtain dull reddish-brown

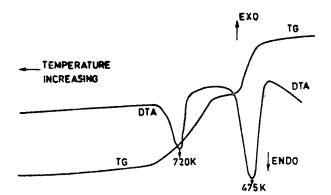


Figure 2. DTA and TG curves for FeC<sub>2</sub>O<sub>4</sub>.2H<sub>2</sub>O in UHP nitrogen.

Temp (K)	Time of heating (hr)	Mass loss (%)	3450 OH(H <sub>2</sub> O)	IR data (cm <sup>-1</sup> ) 1615 CO	810 OH(H <sub>2</sub> O)	X-ray data corresponds to	Colour of product
373	6	••	Р	Р	Р	FeC <sub>2</sub> O <sub>4</sub> ·2H <sub>2</sub> O	Yellow
423	6	3.4	Р	Р	Р	2 4 2	Yellow
443	6	37.4	Α	Р	Α	Non-crystal- line Powder	Dark red Brown
473	6	53.8	Α	V.W.	Α	55	**
503	6	55.5	Α	Α	Α	**	**
573	6	55.5	Α	Α	Α	α-Fe <sub>2</sub> O <sub>3</sub>	Red brown
623	6	55.5	Α	Α	Α	α-Fe <sub>2</sub> O <sub>3</sub>	33

P-Present; A-Absent; V.W.-Very Weak

powder of  $\gamma$ -Fe<sub>2</sub>O<sub>3</sub>, the x-ray and magnetic data for which are given in table 2. The magnetic properties compare very well with commercial material used in magnetic tape.

In order to obtain the optimum conditions for the preparation of  $\gamma$ -Fe<sub>2</sub>O<sub>3</sub> with desired property, the effect of the partial pressure of water on the decomposition of FeC<sub>2</sub>O<sub>4</sub>·2H<sub>2</sub>O has been studied. For this purpose, the sample was flushed with UHP nitrogen and then nitrogen containing water vapour at a definite partial pressure was introduced and the sample was heated isothermally. After the reaction was over, the nitrogen supply was replaced by air and the furnace was switched off. The properties of the product  $\gamma$ -Fe<sub>2</sub>O<sub>3</sub> are given in table 3. The samples obtained at 575 K and  $P_{H_2O}$  at 30 and 37 torr gave the best results. The particles were spherical in shape (~600 Å) (figure 3a) and the coercive force (~300 Oe) indicates single domain nature of the particles as there is no contribution from shape anisotropy.

#### 3.3 Steps involved in the formation of $\gamma$ -Fe<sub>2</sub>O<sub>3</sub>

1

The results show that  $FeC_2O_4 \cdot 2H_2O$  decomposes in air as

$$FeC_2O_4 \cdot 2H_2O \rightarrow FeC_2O_4 + 2H_2O,$$
 (2)

$$2FeC_2O_4 \rightarrow \alpha - Fe_2O_3 + 3CO + CO_2.$$
(3)

However, in an atmosphere of nitrogen containing water vapour, FeC<sub>2</sub>O<sub>4</sub> reacts as follows:

$$FeC_2O_4 \rightarrow FeO + CO + CO_2,$$
 (4)

$$BFeO + H_2O \rightarrow Fe_3O_4 + H_2.$$
(5)

Formation of  $Fe_3O_4$  is the most crucial step in obtaining  $\gamma$ -Fe<sub>2</sub>O<sub>3</sub> by its oxidation. In dry conditions, water vapour from dehydration quickly escapes and is not available

X-ray data Magnetic data Present Reported Present Intensity investigation Intensity Property Reported d' value Investigation 'd' value 2.95 S 2.94 250 Oe S Coercive force 250-300 Oe 2.51 VS 2.69 (a-Fe,O3) W 2.08 S 2.50 VS Saturation 74 emu.g<sup>-1</sup> 70 cmu.g<sup>-1</sup> magnetisation 1.82 S 2.07 Μ 1.70 Μ W 0.6 1.87 Ratio of remanence 0.67 to saturation  $(\alpha - Fe_{Q}O_{3})$ S 1.60 1.70 Μ

Table 2. X-ray and magnetic data for  $\gamma$ -Fe<sub>3</sub>O<sub>3</sub> obtained by decomposition of moist FeC<sub>2</sub>O<sub>4</sub>.2H<sub>3</sub>O

VS-Ver strong; S-Strong; M-Medium; W-Weak.

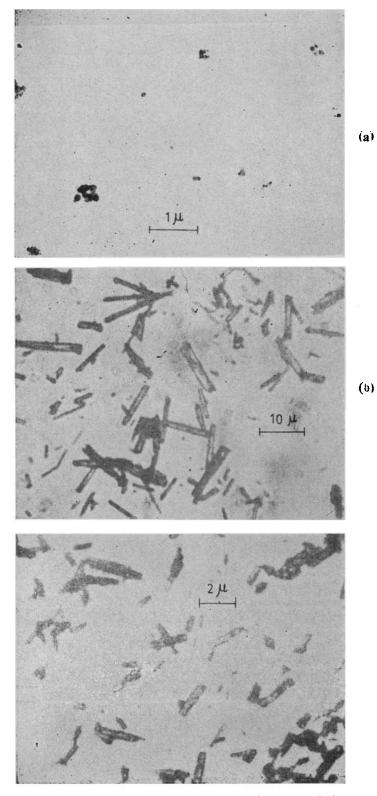


Figure 3. TEM photographs: (a)  $\gamma$ -Fe<sub>2</sub>O<sub>3</sub> particles; (b) acicular FeC<sub>2</sub>O<sub>4</sub>·2H<sub>2</sub>O crystals; (c) acicular  $\gamma$ -Fe<sub>2</sub>O<sub>3</sub>.

<sup>4</sup> •2H <sub>a</sub> O under various conditions.
°
్
ĕ
μĽ
ê
.ē
sit
d
E E
ž
ğ
naj
err
ţ
oť
ŝ
ğ
õ
ā
the
J.
ŝ
Ē
ğ
P2
÷
з. Р
ble
Tat
• ·

		$P_{\rm HaO}=30~{\rm torr}$	0 torr				$P_{\rm H_{3}O} = 37$ torr	37 torr			$P_{H_{2}O} =$	$P_{\mathrm{H_{2}O}} = 150 \mathrm{ torr}$	
Temp. K	Time (h)	Weight loss %	Н <sup>с</sup> Ос	σ <sub>s</sub> emu.g <sup>-1</sup>	a r s	Weight loss %	Я, Юе	$\sigma_s \qquad \sigma_r \qquad \sigma_r \qquad \qquad$	ar as	Weight loss %	н <sub>с</sub> Ое	σ <sub>s</sub> emu.g <sup>-1</sup>	a'r
470	1/2	32	:	•	•	33	:	:	:	32			:
520	:	46	188	19.7	0.28	44	130	15.4	0.20	45	109	24.4	0.30
570	:	55	300	68.0	0.5	55	300	69.2	0.5	55	140	50.0	0.36
620	¢	55	300	54.0	0:32	55	300	47.5	0.3	55	125	28.0	0.33

<b>γ-Fe</b> <sub>2</sub> O <sub>2</sub>	Shape	Coercive force (Hc) (Oe)	Saturation magnetisation $\sigma_s$ (emu.g <sup>-1</sup> )	Squareness ratio $\sigma_r/\sigma_s$
Present investigation	Acicular	300	70.5	0.60
Commercial sample	Acicular	270	74.0	0.65

Table 4. Properties of acicular  $\gamma$ -Fe<sub>2</sub>O<sub>3</sub>.

for reaction. In high  $P_{H_2O}$ , the dehydration and hence subsequent steps occur at higher temperature at which formation of  $\alpha$ -Fe<sub>2</sub>O<sub>3</sub> is facilitated. Thus an optimum partial pressure of water vapour is necessary to get Fe<sub>3</sub>O<sub>4</sub> which is then oxidised to  $\gamma$ -Fe<sub>2</sub>O<sub>3</sub>.

## 3.4 Preparation of acicular $\gamma$ -Fe<sub>2</sub>O<sub>3</sub>

It has been reported in the literature that acicular metal carboxylates can be prepared by precipitating them from a solution containing complexing agents like glycerol (Berkowitz and Schuele 1968). We have prepared acicular  $FeC_2O_4 \cdot 2H_2O$  using the method of Bevan and Brown (1966), with the exception that the precipitation was carried out in glycerol medium at 325 K. The needle-like crystals (figure 3b) were washed with hot water and then decomposed in air (see § 3.2) to obtain acicular  $\gamma$ -Fe<sub>2</sub>O<sub>3</sub> (figure 3c), whose properties compare very well with the commercial sample (table 4).

For better economy, precipitation of  $FeC_2O_4 \cdot 2H_2O$  was tried from a medium of saturated starch solution. This gave excellent acicular crystals with length-tobreadth ratio 10:1 without any loss in quality of the final product.

#### References

Bate G and Alstad J K 1969 IEEE Trans. Mag. 5 823 Berkowitz A E and Schuele W J 1968 J. Appl. Phys. 39 1261 Bevan S C and Brown R A 1966 J. Inorg. Nucl. Chem. 28 387 Broadbent D, Dollimore J and Dollimore D 1967 J. Chem. Soc. A451 David I and Welch A J E 1956 Trans. Faraday Soc. 52 1642 Diffeyes R J and Tyler W R 1975 Chem. Abstr. 83 1875 212 Likhite S D, Radhakrishnamoorthy C and Sahasrabudhe P W 1965 Rev. Sci. Instrum. 36 1558 Peshev P D and Tsyrnorechki O 1961 Chem. Abstr. 55 9137h Smit J 1971 Magnetic properties of materials (New York: McGraw Hill Inc.) Tsyrnorechki O and Peshev P D 1961 Chem. Abstr. 55 9138b