Received: 22 October 2010

Revised: 5 January 2011

(wileyonlinelibrary.com) DOI 10.1002/jctb.2588

Nitrification in a packed bed bioreactor integrated into a marine recirculating maturation system under different substrate concentrations and flow rates

V. J. Rejish Kumar,^a Valsamma Joseph,^a R. Vijai,^a Rosamma Philip^b and I. S. Bright Singh^a*

Abstract

BACKGROUND: A packed bed bioreactor (PBBR) activated with an indigenous nitrifying bacterial consortia was developed and commercialized for rapid establishment of nitrification in brackish water and marine hatchery systems in the tropics. The present study evaluated nitrification in PBBR integrated into a *Penaeus monodon* recirculating maturation system under different substrate concentrations and flow rates.

RESULTS: Instant nitrification was observed after integration of PBBR into the maturation system. TAN and NO₂-N concentrations were always maintained below 0.5 mg L⁻¹ during operation. The TAN and NO₂-N removal was significant (P < 0.001) in all the six reactor compartments of the PBBR having the substrates at initial concentrations of 2, 5 and 10 mg L⁻¹. The average volumetric TAN removal rates increased with flow rates from 43.51 (250 L h⁻¹) to 130.44 (2500 L h⁻¹) gTAN m⁻³ day⁻¹ (P < 0.05). FISH analysis of the biofilms after 70 days of operation gave positive results with probes NSO 190 ((β ammonia oxidizers), NsV 443 (*Nitrosospira* spp.) NEU (halophilic *Nitrosomonas*), Ntspa 712 (Phylum Nitrospira) indicating stability of the consortia.

CONCLUSION: The PBBR integrated into the *P. monodon* maturation system exhibited significant nitrification upon operation for 70 days as well as at different substrate concentrations and flow rates. This system can easily be integrated into marine and brackish water aquaculture systems, to establish instantaneous nitrification. (C) 2011 Society of Chemical Industry

Supporting information may be found in the online version of this article.

Keywords: packed bed bioreactor; nitrification; recirculating aquaculture systems; total ammonia nitrogen; flow rate

INTRODUCTION

In recent years, there has been growing concern over the environmental impacts of aquaculture operations,^{1–3} and recirculating aquaculture systems (RAS) have emerged as the major environmentally sustainable solution to combat these impacts. A recirculating aquaculture facility reduces water demands and discharges by reconditioning water to be recycled, and increases food conversions resulting in less waste generation from feed.^{4,5} The RAS technologies are highly applicable to the production of marine species^{6–8} as reliable supply of fingerlings is a bottleneck for their commercial production.^{9,10} Biosecurity is another important matter for consideration in the use of RAS by the hatchery operators^{11,12} as the water recirculation dramatically reduces the possibility of pathogen introduction.^{5,13}

The most prominent characteristic of any RAS is a nitrifying biofilter to prevent accumulation of metabolites like ammonia and nitrite, which at high levels undermine commercial production objectives as their toxic impacts are manifested through impaired growth or chronic diseases.^{14–16} However, nitrate is relatively harmless to the aquatic organisms.¹⁷ Fixed film biofilters

are commonly used for total ammonia nitrogen (TAN) removal in RAS,^{18–20} where attached growth as biofilm offers several advantages as handling convenience, increased process stability to shock loading and prevention of the bacterial population from being washed off.^{21,22} However, at least in a few cases, the immobilized nitrifiers in RAS have exhibited low performance, besides demanding too long a start-up period imposing operational difficulties.^{23,24} Considering these drawbacks, we developed a specialized nitrifying packed bed bioreactor (PBBR) (Indian Patent no. 241 648) immobilized with an indigenous nitrifying bacterial

^{*} Correspondence to: I. S. Bright Singh, National Centre for Aquatic Animal Health, Cochin University of Science and Technology, Fine Arts Avenue, Cochin 682016, India. E-mail: bsingh@md3.vsnl.net.in

a National Centre for Aquatic Animal Health, Cochin University of Science and Technology, Fine Arts Avenue, Cochin 682016, India

b Department of Marine Biology, Microbiology and Biochemistry, School of Marine Sciences, Cochin University of Science and Technology, Fine Arts Avenue, Cochin 682016, India

consortia and having the advantages of short start-up time and ease of integration into the existing hatchery designs without modifications.²⁵ The PBBR will enable hatchery systems to operate as closed recirculating systems, maintaining water quality during the operation and minimizing discharge of spent water.⁴²

Many studies have provided details of system design, operation and performance evaluations on fluidized bed reactors, floating bead filters, trickling filters and moving bead filters for their application in aquaculture systems.^{26–29} However, information on process mechanism and kinetics relative to nitrification biofilters applied to aquaculture systems is still insufficient. In general, nitrification kinetics of fixed film reactors used in RAS was found to be affected mainly by water quality parameters.³⁰ The TAN concentrations, especially the minimum concentration that a biofilter can maintain and the relationship between nitrification rate and TAN concentrations are very important in the performance of a nitrifying biofilter. The substrate limitation rather than substrate inhibition is often the major concern for biofilter designs in RAS due to the low ammonia concentration in these systems.¹⁸ Within the TAN concentration range that is common to RAS, the nitrification rate is proportional to the substrate concentration.³⁰ The flow rate into the bioreactor is another important criterion affecting the turbulence and thus has great impact on the mass transfer flux into biofilm as well as the nitrification rate. Stoodley et al.³¹ investigated the relationship between local mass transfer coefficients and fluid velocity in heterogeneous biofilms and found that the effects of biofilm heterogeneity on mass transport were strongly dependent upon the average flow velocity. Ling and Chen³² also reported higher nitrification rates in biofilters with high turbulence levels, suggesting that the nitrification rate may be significantly improved through increasing the turbulence. In the present study we have analyzed the nitrification performance of PBBR integrated into a marine Penaeus monodon maturation system for 70 days during which the animals showed signs of maturation. The nitrification efficiency of the system was subsequently evaluated under different input TAN concentrations and at increasing flow rates and it is hypothesized that there will be increase in the yield (nitrification) with increase in flow rates. Fluorescent in situ hybridization (FISH) was performed to identify the nitrifying bacterial community present in the biofilm of the reactor after an operating period of 70 days.

EXPERIMENTAL PROCEDURES

Packed bed bioreactor

The configuration of the PBBR detailed by Kumar et al.²⁵ was used with slight modifications. The PBBR was integrated into a Penaeus monodon maturation system as shown in Fig. 1. The influent from the maturation tank was pumped into an overhead tank (282 L) from where water flowed through the reactors connected serially by gravitation and was collected in a 140 L collection tank, from where the treated water flowed into the maturation tank. Pumping was controlled by an automated water level controller (V-guard, Kerala, India) fitted inside the overhead tank. A regulator valve was connected to the overhead tank to maintain the influent flow through the reactors. All six reactors (R1-R6) have the same configuration consisting of shell made of fiberglass with a base of 30 cm² and an overall height of 90 cm for R1 and R2, 75 cm for R3 and R4 and 45 cm for the R5 and R6 with effective volume of 20 L each. A perforated base plate made of Perspex, carrying nine 30 cm long and 2 cm diameter PVC pipes (airlift pumps) fixed at 10 cm equidistances, is positioned at the base of the reactor. When air is passed through, the 10 cm³ area filled with the support medium surrounding each airlift pump acts as an aeration cell. The baseplate is elevated by 5 cm from the bottom supported by 5 cm long PVC pipes having 3 cm diameter. An inlet pipe is fixed at a water discharge height of 35 cm up from the base of the reactor. The outlet pipe, which emerges from the base of the reactor, bends upward at water discharge height of 35 cm from the base of the reactor, bends upward at water discharge height of 35 cm from the base to the next reactor. Polystyrene beads having 5 mm diameter and a surface area of 0.785 cm² with spikes on the surface were used as substrata for immobilization. Each reactor was packed with 60 000 polystyrene beads. The bottom of all six reactors was fitted with a valve for periodical backwashing.

Activation and integration of the PBBR to the maturation system

The reactors were activated with nitrifying bacterial consortia enriched from a brackish water environment³³ and mass produced in a 200 L fermentor.³⁴ For the activation, each reactor was supplied with a 5 L consortium having a cell density of $3-4 \times 10^5$ cells mL⁻¹, quantified by epifluorescence microscopy. After introduction of the consortium into the reactors the airlift pump was operated, supplying air at a rate of 1 L min⁻¹ to ensure adequate circulation of the culture through the beads and to assure supply of O₂ and CO₂ for activation. Optimum conditions for activation were provided as reported in Kumar et al.25 After 1 week of activation the reactors were connected to a maturation tank in which 50 specimens of Penaeus monodon adults (average weight 120 ± 10 g) were reared in 6 m³ of 30 gL⁻¹ salinity seawater. The animals were fed three times a day with 300 g natural feed containing cooked meat mixture of clam, squid and crab. The reactors were operated at a flow rate of 400 L h^{-1} with a hydraulic residence time (HRT) of 1.34 h, which provided a total recirculation of 9600 L d⁻¹. A bag filter placed inside the overhead tank was used to filter the incoming water from the rearing tanks to remove detritus. The reactors were operated for 70 days and the evaporation loss was made up through the addition of fresh water to the system. The water samples were collected from the rearing tank and analyzed for TAN,³⁵ NO₂-N³⁶ and NO₃-N³⁷ concentrations once in every 3 days for 70 days.

Nitrification at different substrate concentrations

The effect of higher substrate concentrations on PBBR was tested after 70 days of operation. Prior to analysis, circulation through the reactors was stopped and kept for 10 min to remove the residual ammonia from the reactors. Upon reaching zero TAN concentration, NH₄Cl stock solution having a strength of 10 000 mg L⁻¹ was added to each of the reactor compartments to give a concentration of 2 mg L^{-1} each, and the pH was adjusted to the optimum of 8.00. Subsequently, the TAN removal for each reactor was measured independently on an hourly basis by analyzing the water samples drawn through each compartment's drain pipe until complete consumption of the substrate was recorded. The experiments were repeated with 5 and 10 mg L^{-1} TAN concentrations in each reactor as described above after removing the residual ammonia, and all the experiments were repeated twice. NO₂-N removal efficiency of the reactors was measured at concentrations of 2, 5 and 10 mg L^{-1} as above, using $10\,000 \text{ mg L}^{-1}$ NaNO₂ as the stock solution. The average percentage TAN and NO₂-N removal rates of the reactor system at each substrate concentration over a period were calculated.

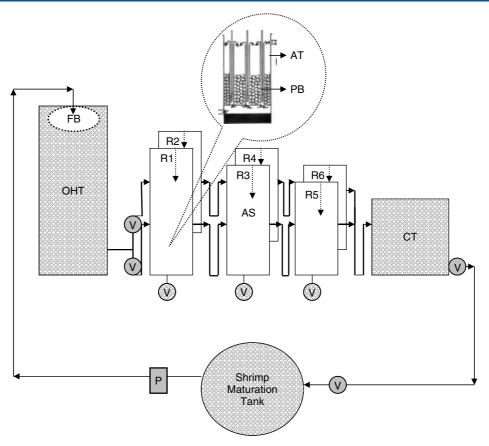


Figure 1. Packed bed bioreactor connected to a shrimp maturation system. AS-aeration supply; AT-aeration tube; CT-collecting tank; FB-filter bags; OHT-Overhead tank; PB-polystyrene beads; P-pump; R1-R6 - reactor R1-R6; V-valves.

TAN removal at different flow rates

TAN removal efficiency of the reactor system was measured at different flow rates. An 8 m³ concrete tank was filled with 2 m³ of 30 g L⁻¹ salinity seawater and NH₄Cl solution of 10 000 mg L⁻¹ concentration was added to the tank to get a final TAN concentration of 2 mg L⁻¹. pH of the seawater was adjusted to the optimum of 8 using 10% Na₂CO₃.This medium from the tank was circulated through the reactors under different flow rates of 250, 750, 1500 and 2500 L h⁻¹. Flow rates through the reactors were adjusted using the valve connecting the overhead tank to the reactors using measuring cylinder. TAN removal was calculated by the analysis of outcoming water from the reactors and, by using these values, volumetric TAN conversion rate (VTR) of the reactors under different flow rates was calculated following Colt *et al.*³⁸

$$VTR = \frac{K_c(TAN_l - TAN_E)Q_R}{V_b}$$

where VTR is the g TAN converted per m^3 of filter media per day, Q_R the flow rate through the filter (L min⁻¹),

 K_c the unit conversion factor of 1.44 to convert mg min⁻¹ to g day⁻¹,

 TAN_{l} and TAN_{E} the influent and effluent total ammonia nitrogen (mg L⁻¹), and

 V_b is the volume of filter media (0.023 m³).

The experiment was repeated twice.

Fluorescence in situ hybridization (FISH) analyses of the biofilm

After 70 days of operation, the diversity of nitrifiers present in the reactor biofilms was analyzed by FISH. Altogether, 25 beads were taken from the reactors and the biofilm was dislodged using a cyclomixer. The biofilm samples were centrifuged at 10 000*g* and fixed for fluorescent *in situ* hybridization (FISH) analyses. The FISH analyses of the biofilm was carried out using a universal bacterial probe (EUB 338) and nitrifier-specific probes, NSO 190 (ammonia-oxidizing β subclass proteobacteria), NEU (halophilic and halotolerant members of the genus *Nitrosomonas*), NSV 443 (*Nitrosospira* spp.), NmV (*Nitrosococcus mobilis* lineage), NIT2 (*Nitrobacter* sp.), Ntspa 712 (Phylum Nitrospira) and S-Amx-0820a-A-22 (anaerobic ammonium oxidizing bacteria).²⁵

Statistical analyses

The significance of TAN and NO₂-N removal over time in the maturation system during 70 days of operation and at different substrate concentrations were tested by one-way ANOVA. The percentage TAN and NO₂-N removal rates over time were analyzed by simple regression analyses. The relationship between flow rate and VTR was also estimated by simple regression analysis.

RESULTS AND DISCUSSIONS

Nitrification in the PBBR integrated *Penaeus monodon* maturation system

Instant nitrification was observed after integration of the PBBR into the maturation system (Fig. 2). During 70 days of rearing, TAN

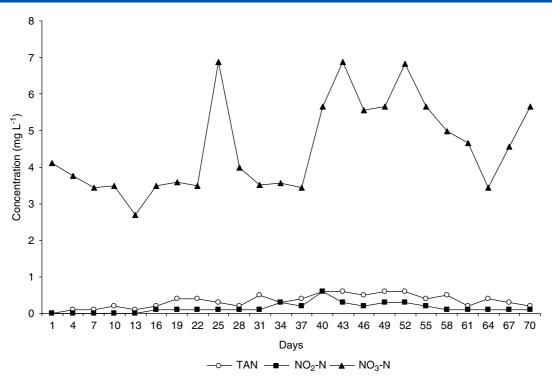


Figure 2. TAN, NO₂-N and NO₃-N concentrations in the rearing water of *P. monodon* maturation system integrated with packed bed bioreactor during 70 days operation.

and NO₂-N concentrations were always near to zero while the NO₃-N observed a maximum of 7 mg L⁻¹. Even though the TAN and NO₂-N concentrations of the incoming water from the rearing tank was above 0.5 mg L⁻¹, the outcoming water from the PBBR maintained a concentration below 0.1 mg L⁻¹ and the extent of removal was highly significant (P < 0.001). The water quality maintained through the reactors was ideal for the maturation of the *P. monodon* as indicated by the development of mature ovaries.

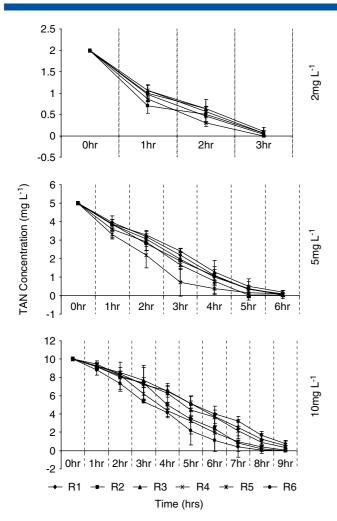
In biological ammonia removal systems nitrifying activity of suspended bacteria has been reported to be extremely low, due to slow growth rate and inhibition of nitrification by free ammonia and nitrite under the alkaline conditions of seawater.³⁹ Without the addition of nitrifiers as start-up cultures, 2-3 months are needed to establish nitrification in marine systems and 2-3 weeks in fresh water and there is an agreement that saltwater systems need a much longer start-up period.⁴⁰ Under such situations, immobilization techniques have been found useful to overcome the delay in the initiation of nitrification.⁴¹ It was interesting to note that even after 70 days of operation of the reactor the residual NO₃-N level in the system was not going above 7 mg L^{-1} suggesting an active denitrification process in the system. Earlier studies showed that the PBBR was potent in establishing nitrification in brackish water recirculating larval rearing system, 25,42 resulting in enhanced larval survival. In the present study the PBBRs performed efficiently in the maturation systems supporting higher biomass.

Nitrification at different substrate concentrations

The initial TAN concentrations in all the reactors (2, 5 and 10 mg L⁻¹) decreased significantly (P < 0.001) over time (Fig. 3). With the increasing TAN concentrations (2, 5 and 10 mg L⁻¹) the time for substrate removal was found increased, respectively, to 3, 6 and 9 h. NO₂-N concentrations in the reactors as substrate

concentrations of 2, 5 and 10 mg L^{-1} also decreased over a period significantly (P < 0.001) (Fig. 4). The percentage TAN removal rates in the reactor system were found to increase over the period (Fig. 5) and regression analyses showed significant removal rates. The regression equation for NO₂-N at 2 mg L^{-1} was not significant as 82% of the substrate was removed in 1 h after which there was no substantial reduction. Since substrate limitation is a major concern for aquaculture biofilter designs,¹⁸ blind comparison of data from traditional wastewater treatment processes to the design of aquaculture biofilters looks inappropriate as nitrification conditions in aquaculture systems differs substantially from domestic and industrial wastewater. Compared with domestic wastewater,43 aquaculture wastewater has a relatively low concentration of pollutants⁴⁴ having total ammonia nitrogen (TAN) ranging from 1 and 3 mg L^{-1} in rainbow trout and catfish aquaculture systems, respectively,45 whereas in domestic it ranges from $20-50 \text{ mg L}^{-1.43}$

To date very limited attempts have been made to investigate nitrification kinetics of aquaculture biofilters. Bovendeur et al.46 investigated nitrification kinetics of a trickling filter in a warm water system and found that the biofilter nitrification rate followed half-order kinetics for a TAN concentration of less than 2 mg L^{-1} , while zero-order kinetics was applied to a TAN concentration of 2 to 10 mg L^{-1} . Tseng and Wu⁴⁷ studied the effects of temperature, ammonia, and suspended solids on biofilter ammonia removal efficiency and developed a regression model to provide operating guidelines for biofilter backwash frequency. Many of the biofilter nitrification rates obtained for aquaculture systems used synthetic substrate solutions; however, under field conditions it might differ as the aquaculture wastewater contains organic matter. Moreover, salinity is also an important factor affecting nitrification in aquaculture systems, as many of these systems are operating under different salinities.³⁰ The maximum nitrification capacity



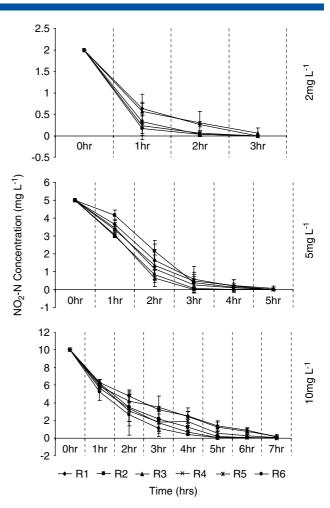


Figure 3. TAN consumption in the reactors fed with TAN concentrations of 2, 5 and 10 mg $L^{-1}.$

in saltwater systems was found to be considerably lower than in freshwater systems,⁴⁸ although Saucier⁴⁹ was able to obtain a sufficient nitrification rate comparable with that reported for freshwater systems. Unlike the above observations, in typical salt water systems investigated here there was no delay in the initiation of nitrification as the reactors could be activated with potent nitrifying bacterial consortia having the optimum salinity 30 g L⁻¹. Many earlier studies reported that nitrification rates increase linearly with the increase of TAN substrate concentration.^{32,50–52} In the present study there was significant nitrification at all the substrate concentrations tested.

TAN removal at different flow rates

The average volumetric TAN removal rates increased with flow rates from 43.51 (250 L h⁻¹) to 130.44 (2500 L h⁻¹) g TAN m⁻³ d⁻¹ (P < 0.05) and there was a decreasing TAN concentration with increased flow rates (Fig. 6). The increase in the average TAN removal rates is due to the increased turbulence and subsequent mass transfer of substrate into the biofilms during the high flow rate. In an earlier study of PBBR integrated into a brackish water recirculation system the average volumetric TAN removal rates (VTR) at the feed rate of 160 g day⁻¹ and flow rate of 240 L h⁻¹ from days 54–60 of culture was 153.3 ± 4.5 g TAN m⁻³ d^{-1.42} However, in the present study the increase in the flow rate coincided with

Figure 4. NO₂-N consumption in the reactors fed with NO₂-N concentrations of 2, 5 and 10 mg $L^{-1}.$

the decreasing hydraulic retention time (HRT) as the experimental duration lasted until the overall total substrate consumption. Stoodley et al.³¹ investigated the relationship between local mass transfer coefficients and fluid velocity in heterogeneous biofilms using microelectrodes and confocal scanning laser microscopy and found that the effects of biofilm heterogeneity on mass transport were strongly dependent upon the average flow velocity. de Beer et al.⁵³ measured DO concentration profiles on heterogeneous biofilm and found that the thickness of the mass transfer boundary layer on the film decreased exponentially with increasing flow velocity. Zhu and Chen⁵⁴ investigated the relationship between total ammonia nitrogen removal rate and the Reynolds number (Re) in a steady-state nitrification-fixed biofilm and observed that the Reynolds number of the flow had a significant impact on the ammonia removal rate demonstrating that the hydraulic condition of the biofilm surface was a major factor affecting TAN removal rate. In another study by Zhu and Chen⁵⁵ it was shown that the turbulence caused by air mixing had a significant impact on nitrification rate in the fixed film biofilters suggesting that increasing turbulent air flow could be an effective method to improve the nitrification efficiency of fixed film biofilters.

The nitrification rate can be improved significantly through increasing the turbulence as nutrient mass flux determines the efficiency of a fixed film biofilter. Turbulence affects the thickness of the water film and subsequently the transfer resistance of

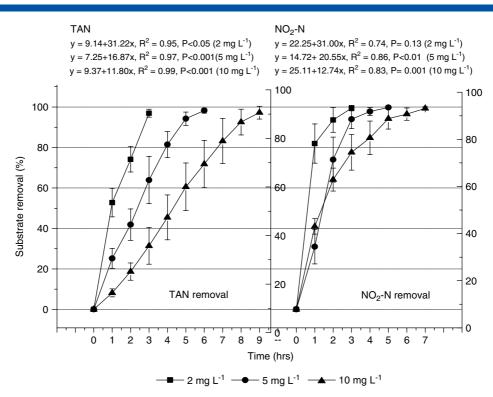


Figure 5. Percentage TAN and NO₂-N removal rates in the reactor system at initial substrate concentrations of 2, 5 and 10 mg L⁻¹.

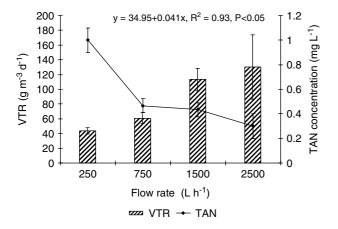


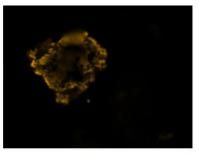
Figure 6. TAN concentrations and volumetric TAN removal rates in the reactor system at different flow rates.

substrate from bulk liquid into the biofilm. The transport of substrate in moving liquid is governed by molecular diffusion and advection.⁵⁶ Experimental studies have shown that the turbulence caused by air mixing had a significant impact on nitrification rate in the fixed film biofilters.^{30,55} Hsu *et al.*⁵⁷ examined the kinetic behaviors of nitrogen compounds in biofilm channeling under laminar and turbulent flow conditions and found that the flow velocity significantly influenced the nitrification and denitrification conversion rates.

Fluorescence in situ hybridization (FISH) analysis of the biofilm

Prominent biofilm formation was observed on the beads taken from the reactor after completing an operating period of 70 days (Fig. 7). FISH analysis of the biofilms with probes NSO


190 (β ammonia oxidizers), NsV 443 (Nitrosospira sps) NEU (halophilic Nitrosomonas), Ntspa 712 (Phylum Nitrospira) have given positive signals from the biofilms. Structure and activity of multiple nitrifying bacterial populations in a biofilm was studied previously by several researchers using the FISH probes and microelectrodes.58-60 In FISH analysis of the mature biofilm from the PBBR after 4 months operation at 15 g L^{-1} salinity, Kumar et al.42 reported positive signals from probes for the β ammonia oxidizers (NSO 190), *Nitrosococcus* mobilis lineage (NmV), Nitrobacter spp (NIT2), and for the phylum Nitrospira (Ntspa 712). This proved the usefulness of the activated consortia to establish mature biofilm in real life situations. The Nitrospira population observed in the biofilm might have developed from the recirculating water during the time course of operation. This also showed that the plastic beads used as carrier material were well suited for the establishment of nitrifying biofilms in practical sense. Schramm et al.59 studied the distribution of nitrifying bacteria Nitrosomonas, Nitrosospira, Nitrobacter and Nitrospira in a membrane-bound biofilm system with supply of oxygen and ammonium from opposite directions, in which oxic part of the biofilm, which was subjected to high ammonium and nitrite concentration was dominated by Nitrosomonas europaea like ammonia oxidizers and by members of the genus Nitrobacter, whereas Nitrosospira and Nitrospira were abundant at the oxic-anoxic interface of the biofilm. In the totally anoxic part of the biofilm, cell numbers of all nitrifiers were found relatively low. In the present case the reactor system was operated with O₂ at saturation and TAN at low concentrations where the biofilm was dominated by autotrophic nitrifiers. However, denitrifiers could also be expected based on the evidence that NO3-N was stabilized between 2.5 and 7 mg L⁻¹. Fewer reports are available for the nitrifying bacterial populations inhabiting the biofilm having a limited supply of the substrates especially in aquaculture systems.



NSO 190 (β ammonia oxidizers)



NEU (halophilic Nitrosomonas)



NsV 443 (Nitrosospira sps)



Ntspa 712 (Phylum Nitrospira)

Figure 7. Fluorescent in situ hybridization of the biofilm taken from PBBR integrated with P. monodon maturation system after 70 days of operation.

CONCLUSIONS

In conclusion, the PBBR integrated into the P.monodon maturation system exhibited significant nitrification (P < 0.001) during operation for 70 days as well as at different substrate concentrations and flow rates. The TAN concentration in the system consistently reduced significantly during normal operation maintaining the animals safe as observed in our earlier studies on PBBR. In all substrate concentrations tested, the nitrification was instant and there was significant removal over time. The average volumetric TAN removal rates increased with flow rates due to the increased turbulence and subsequent mass transfer. The FISH analyses of biofilm on the substrata showed stability in terms of composition of nitrifiers on long-term operation as observed in our earlier studies. All these observations suggest that the PBBRs can be integrated into marine and brackish water aquaculture systems making them closed recirculation systems for maintaining biosecurity and environmental quality.

ACKNOWLEDGEMENTS

This work was carried out with the financial assistance from Department of Science and Technology (DST) and Department of Biotechnology (DBT), Government of India (Project nos. SR/SO/AS-15/03 and BT/PR4012/AAQ/03/204/2003). The first author acknowledges DST for fellowship. The authors thankfully acknowledge Professor Dr J. Gijs Kuenen (Emeritus Professor), Department of Biotechnology, Delft University of Technology, The Netherlands and the anonymous reviewers for crtical evalution of the manuscript.

Supporting information

Supporting information may be found in the online version of this article.

REFERENCES

- 1 Beveridge MCM, Phillips MJ and Macintosh DJ, Aquaculture and the environment: the supply and demand for environmental goods and services by Asian aquaculture and the implications for sustainability. *Aquacult Res* **28**:797–807 (2008).
- 2 Doughty CR and McPhail CD, Monitoring the environmental impacts and consent compliance of freshwater fish farms. Aquacult Res 26:557–565 (2008).
- 3 Borja A, Rodríguez JG, Black K, Bodoy A, Emblow C, Fernandes TF *et al*, Assessing the suitability of a range of benthic indices in the evaluation of environmental impact of fin and shellfish aquaculture located in sites across Europe. *Aquaculture* **293**:231–240 (2009).
- 4 Losordo TM, Masser MP and Rakocy J, Recirculating aquaculture tank production systems: an overview of critical considerations. Southern Regional Aquaculture Center Publication No. 451, USDA (1998).
- 5 Goldburg RJ, Elliott MS and Naylor MA, *Marine aquaculture in the United States: environmental impacts and policy options*. Pew Oceans Commission, Arlington, VA (2001).
- 6 Manthe DP, Malone RF and Kumar S, Submerged rock filter evaluation using an oxygen consumption criterion for closed recirculating system. Aquacult Eng 7:97–111 (1988).
- 7 Davis DA and Arnold CR, The design, management and production of a recirculating raceway system for the production of marine shrimp. *Aquacult Eng* **17**:193–211 (1998).
- 8 Gelfand I, Barak Y, Even Chen Z, Cytryn E and Van Rijn J, A novel zero discharge intensive seawater recirculating system for the culture of marine fish. *J World Aquacult Soc* **34**:344–358 (2003).
- 9 Watanabe WO, Elllis SC and Feeley MW, Progress in controlled maturation and spawning of summer flounder *Paralichthys denatus* broodstock. *J World Aquacult Soc* **29**:393–404 (1998).
- 10 Schwarz M, Craig SR, Lean E and Mowry D, Status of cobia research and production. In *Proceedings of the Fifth International Conference on Recirculating Aquaculture*, Roanoke, VA, July 22–25, pp. 115–116 (2004).
- 11 Otoshi CA, Arce SM and Moss SM, Growth and reproductive performance of broodstock shrimp reared in a biosecure recirculating aquaculture system versus a flow-through pond. *Aquacult Eng* **29**:93–107 (2003).
- 12 Pruder GD, Biosecurity: application in aquaculture. *Aquacult Eng* **32**:3–10 (2004).
- 13 Davis JT, Red drum brood stock and hatchery production. SRAC Publication No. 323 (1990).

- 14 Manthe DP, Malone RF and Perry H, Water quality fluctuations in response to variable loading in a commercial closed blue crab shedding system. *J Shellfish Res* **3**:175–182 (1985).
- 15 Cheng W, Hsiao IS and Chen JC, Effect of nitrite on immune response of Taiwan abalone *Haliotis diversicolor supertexta* and its susceptibility to *Vibrio parahaemolyticus*. *Dis Aquat Organ* **60**:157–164 (2004).
- 16 Svobodova Z, Machova J, Poleszczu G, Hoda J, Hamaakova J and Kroupova H, Nitrite poisoning of fish in aquaculture facilities with water-recirculating systems. Acta Vet Burnesis 74:129–137 (2005).
- 17 Tomasso JR, Toxicity of nitrogenous wastes to aquaculture animals. *Rev Fishery Sci* **2**:291–314 (1994).
- 18 Wheaton FW, Hochheimer JN, Kaiser GE, Krones MJ, Libey GS and Easter CC, Nitrification principles, in Aquaculture Water Reuse Systems: Engineering Design and Management, ed by Timmons MB and Losordo TM. Elsevier, Amsterdam, pp. 101–126 (1994).
- 19 Seo JK, Jung IH, Kim MR, Kim BJ, Nam SW and Kim SK, Nitrification performance of nitrifiers immobilized in PVA (polyvinyl alcohol) for a marine recirculating aquarium system. *Aquacult Eng* **24**:181–194 (2001).
- 20 Shnel N, Barak Y, Ezer T, Dafni Z and Van Rijn J, Design and performance of a zero-discharge tilapia recirculating system. *Aquacult Eng* **26**:191–203 (2002).
- 21 Fitch MW, Pearson N, Richards G and Burken JG, Biological fixed-film systems. Water Environ Res 70:495–518 (1998).
- 22 Nogueira R, Lazarova V, Manem J and Melo LF, Influence of dissolved oxygen on the nitrification kinetics in a circulating bed biofilm reactor. *Bioprocess Eng* 19:441–449 (1998).
- 23 Sung Koo K, Kong I, Lee B, Limseok K, Lee MG and Suh KH, Removal of ammonium – N from a recirculation aquaculture system using an immobilized nitrifier. *Aquacult Eng* 21:39–150 (2000).
- 24 Jae-Koan S, Jung H, Kim MR, Kim BJ, Nam SW and Kim SK, Nitrification performance of nitrifiers immobilized in PVA (polyvinyl alcohol) for a marine recirculating aquarium system. *Aquacult Eng* **24**:181–194 (2001).
- 25 Kumar VJR, Achuthan C, Manju NJ, Philip R and Singh ISB, Activated packed bed bioreactors (PBBR) for the rapid nitrification in brackish water hatchery systems. *J Ind Microbiol Biotechnol* **36**:355–365 (2009).
- 26 Kamstra A, van der Heul JW and Nijhof M, Performance and optimization of trickling filters on eel farms. *Aquacult Eng* 17:175–192 (1998).
- 27 Malone RF and Beecher LE, Use of floating bead filters to recondition recirculating waters in warm water aquaculture production systems. *Aquacult Eng* **22**:57–74 (2000).
- 28 Yossi Tal J, Watts EM, Schreier SB, Sowers KR and Schreier HJ, Characterization of the microbial community and nitrogen transformation processes associated with moving bed bioreactors in a closed recirculated mariculture system. *Aquaculture* **215**:187–202 (2003).
- 29 Summerfelt ST, Design and management of conventional fluidizedsand biofilters. *Aquacult Eng* **34**:275–302 (2006).
- 30 Chen S, Ling J and Blancheton JP, Nitrification kinetics of biofilm as affected by water quality factors. Aquacult Eng 34:179–197 (2006).
- 31 Stoodley P, Yang S, Lappin-Scott H and Lewandowski Z, Relationship between mass transfer coefficient and liquid flow velocity in heterogenous biofilms using microelectrodes and confocal microscopy. *Biotechnol Bioeng* 56:681–688 (1997).
- 32 Ling J and Chen S, Impact of organic carbon on nitrification performance of different types of biofilters. *Aquacult Eng* **33**:150–162 (2005).
- 33 Achuthan C, Kumar VJR, Manju NJ, Philip R and Singh ISB, Development of nitrifying bacterial consortia for immobilizing in nitrifying bioreactors designed for penaeid and non-penaeid larval rearing systems in the tropics. *Indian J Mar Sci* 35:240–248 (2006).
- 34 Kumar VJR, Achuthan C, Manju NJ, Philip R and Singh ISB, Mass production of nitrifying bacterial consortia for establishing instantaneous nitrification in saline recirculating aquaculture systems. *World J Microbiol Biotechnol* **25**:407–414 (2009b).
- 35 Solórzano L, Determination of ammonia in natural waters by the phenol hypochlorite method. *Limnol Oceanogr* 14:799–801 (1969).
- 36 Bendschneider K and Robinson RJ, A spectrophotometric method for the determination of nitrite in seawater. J Mar Res 11:87–96 (1952).

- 37 Strickland JD and Parsons TR, *A Practical Handbook of Seawater Analysis*, Bulletin 167. Fisheries Research Board of Canada, Ottawa, Canada (1972).
- 38 Colt J, Lamoureux J, Patterson R and Rogers G, Reporting standards for biofilter performance studies. *Aquacult Eng* 34:377–388 (2006).
- 39 Furukawa K, Ike A, Ryu S and Fujita M, Nitrification of NH₄- N⁺ polluted seawater by immobilized acclimated marine nitrifying sludge (AMNS). J Ferment Bioeng 76:515–520 (1993).
- 40 Gutierrez-Wing MT and Malone RF, Biological filters in aquaculture: trends and research directions for freshwater and marine applications. Aquacult Eng **34**:163–171 (2006).
- 41 Sung Koo K, Kong I, Lee B, Limseok K, Lee MG and Suh KH, Removal of ammonium – N from a recirculation aquaculture system using an immobilized nitrifier. *Aquacult Eng* 21:39–150 (2000).
- 42 Kumar VJR, Joseph V, Philip R and Singh ISB, Nitrification in brackish water recirculating aquaculture system integrated with activated packed bed bioreactor. *Water Sci Technol* **61**:797–805 (2010).
- 43 Metcalf L and Eddy HE, *Wastewater Engineering, Treatment, Disposal, and Reuse*, 3rd edn. McGraw Hill Inc., New York (1991).
- 44 Piedrahita RH, Reducing the potential environmental impact of tank aquaculture effluents through intensification and recirculation. *Aquaculture* **226**:35–44 (2003).
- 45 Wedmeyer GA, *Fish Hatchery Management,* 2nd edn. American Fisheries Society, Bethesda, ML (2001).
- 46 Bovendeur J, Zwaga AB, Lobee BGJ and Blom JH, Fixed-biofilm reactors in aquacultural water recycle systems: effect of organic matter elimination on nitrification kinetics. *Water Res* 24:207–213 (1990).
- 47 Tseng K and Wu F, The ammonia removal cycle for a submerged biofilter used in a recirculating eel culture system. *Aquacult Eng* 31:17–30 (2004).
- 48 Nijhof M and Bovendeur J, Fixed film nitrification characteristics in seawater recirculation fish culture systems. Aquaculture 87:133–143 (1990).
- 49 Saucier B, Nitrification in recirculating systems for wet storage of marine shellfish. Master's thesis, Department of Biological Systems Engineering, Washington State University (1999).
- 50 Watanabe Y, İshiguro M and Nishido M, Nitrification kinetics in a rotating biological disc reactor. *Water Sci Technol* **12**:233–251 (1980).
- 51 Surampalli R and Baumann ER, Supplemental aeration enhanced nitrification in a secondary RBC plant. *J Water Pollut Control Fed* **61**:200–207 (1989).
- 52 Liu Y and Capdeville B, Kinetic behaviors of nitrifying biofilm growth in wastewater nitrification process. *Environ Technol* **15**:1001–1013 (1994).
- 53 de Beer D, Stoodley P and Lewandowski Z, Liquid flow and mass transport in heterogeneous biofilms. *Water Res* **30**:2761–2765 (1996).
- 54 Zhu S and Chen S, Impacts of Reynolds number on nitrification biofilm kinetics. *Aquacult Eng* **24**:213–229 (2001).
- 55 Zhu S and Chen S, Effects of air-diffusion turbulent flow on nitrification rate in fixed film biofilters: a comparison study. N Am J Aquacult 65:240–247 (2003).
- 56 Lewandowski Z, Altobelli SA, Majors PD and Fukushima E, NMR imaging of hydrodynamics near microbially colonized surfaces. *Water Sci Technol* **26**:577–584 (1992).
- 57 Hsu CL, Ouyang CF and Weng HT, Nitrogen removal from activated sludge process (ASP) treated municipal wastewater by biofilm channeling. *J Chinese Inst Eng* **24**:595–600 (2001).
- 58 Okabe S, Satoh H and Watanabe Y, *In situ* analysis of nitrifying biofilms as determined by *in situ* hybridization and the use of microelectrodes. *Appl Environ Microbiol* 65:3182–91 (1999).
- 59 Schramm A, De Beer D, Gieseke A and Amann R, Microenvironments and distribution of nitrifyingbacteria in a membrane-bound biofilm. *Environ Microbiol* **2**:680–686 (2000).
- 60 Gieseke A, Bjerrum L, Wagner M and Amann R, Structure and activity of multiple nitrifying bacterial populations co-existing in a biofilm. *Environ Microbiol* **5**:355–369 (2003).